- 1- Ensure the device is not plugged
- 2- INSTALL THE LATEST DRIVER PACKAGE AVAILABLE AT THIS LINK: https://support.thrustmaster.com/tca-quadrant-airbus-edition
 - download the package

THRUSTMASTER	Technical support web	site Q	€ English↔ All platforms	
Racing Wheels Jo	ysticks Gar	nepads Gamin	ng Headsets	
rmanuerr	TCA Quadrant Airbus Editio	n N		
Manual				Ψ.
CA Quadrant - Cockpit Setup		PC		۵.
[] TCA Quadrant - User Manual		PC		*
Drivers				*
Drivers - Package 2020_TFHT_3 + Firmware		PC	Click here	

- go into the destination folder and double-clic on the file



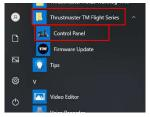
- follow the installer steps

TM Flight Series - InstallShield Wizard X	TM Flight Series - InstallShield Wizard X	TM Flight Series - InstallShield Wizard X
	License Agreement	Choose Destination Location
TM Flight Series v.1.TFHT.2020	Please read the following license agreement carefully.	Select folder where setup will install files.
The InstallSheld Waad will install The Fight Series on your computer. To continue, click Next.	The Guillemot Corporation software is copyrighted by Guillemot Corporation. All rights are reserved. The purchaser is granted the following limited, non-exclusive license to use the Software only. The purchaser also agrees to be bound by the terms and conditions of the present Agreement concerning copyright and all other proprietary include for any third orank software, documentation and related enclosed the terms of the lorne agreement O do not accept the terms of the lorne agreement PeriodStud	Install TM Flight Series Is: C:Program Flest/Thrustmaster (TM Flight Series Change Protol/214d cased Cancel
TM Flight Series - InstallSheld Wizard × Ready to Install the Program The wizard is ready to begin installation. Click Install to begin the installation. If you want to review or change any of your installation settings, dick Back. Click Cancel to exit the wizard.	The Flight Series - InstallShield Wicard Peace wat Carcel	TM Flight Series - InstallShield Wicard Please connect all of the Thrustmaster products you want to install. The InstalShield Wicard has nuccessfully instaled TM Flight Series our use the program, you must restart you compute. (
< Back Instal Cancel		< Back Finish Cancel

- let the computer reboot

ENSURE YOUR TCA QUADRANT IS PLUGGED TO YOUR COMPUTER

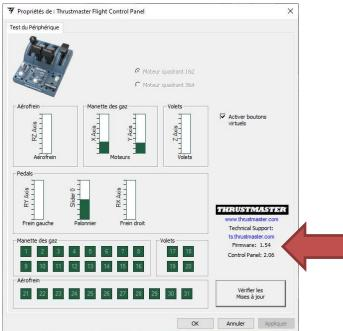
- 3- CHECK THE FW VERSION IN THE CONTROL PANEL
 - a. In « start menu » => « thrustmaster » => « control panel »



b. Check that your device is present then press « properties »

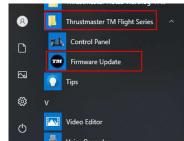
ntrôleurs de jeu installés	
Contrôleur	État

c. Check the FW version (as of 2020/10/22, latest is 1.56)



(for example this product needs updating)

- 4- UPDATE THE FIRMWARE TO 1.56
 - a. In « start menu » => « Thrustmaster » => « FW Updater »



b. Check that your device is detected then press « OK »

Mise à jour du firmware Thrustmaster (3.9.0)	
Device	Veuillez silloctionner le périphérique à mattre à jour et le firmwer à utilisée. Lorsque vous êtes prêt, cliquez sur 'OK' pour continuer.
- Firmware Ver. 1.55 - 14702000 - GWGRUHT_0333(412,v1_45,01_03_caller	x

c. Wait for the updater to complete step



d. Once step 2 is complete, you will be prompted to unplug then plug the device back in



e. Your Firmware is now updated (clic the cross at the top right corner to close).

