Peer

Defenses of whirligig beetles against native and invasive frogs

Shinji Sugiura¹ and Masakazu Hayashi²

¹ Graduate School of Agricultural Science, Kobe University, Kobe, Hyogo, Japan
 ² Hoshizaki Green Foundation, Izumo, Shimane, Japan

ABSTRACT

Many native insects have evolved defenses against native predators. However, their defenses may not protect them from non-native predators due to a limited shared history. The American bullfrog, Aquarana catesbeiana (Anura: Ranidae), which has been intentionally introduced to many countries, is believed to impact native aquatic animals through direct predation. Adults of whirliging beetles (Coleoptera: Gyrinidae), known for swimming and foraging on the water surface of ponds and streams, reportedly possess chemical defenses against aquatic predators, such as fish. Although whirligig beetles potentially encounter both bullfrogs and other frogs in ponds and lakes, the effectiveness of their defenses against frogs has been rarely studied. To assess whether whirligig beetles can defend against native and non-native frogs, we observed the behavioral responses of the native pond frog, Pelophylax nigromaculatus (Anura: Ranidae), and the invasive non-native bullfrog, A. catesbeiana, to native whirligig beetles, Gyrinus japonicus and Dineutus orientalis, in Japan. Adults of whirligig beetles were provided to frogs under laboratory conditions. Forty percent of G. japonicus and D.orientalis were rejected by P. nigromaculatus, while all whirligig beetles were easily consumed by A. catesbeiana. Chemical and other secondary defenses of G. japonicus and D. orientalis were effective for some individuals of P. nigromaculatus but not for any individuals of A. catesbeiana. These results suggest that native whirligig beetles suffer predation by invasive non-native bullfrogs in local ponds and lakes in Japan.

Subjects Animal Behavior, Ecology, Entomology, Evolutionary Studies, ZoologyKeywords Aquatic insects, Bullfrogs, Chemical defences, Frogs, Gyrinidae, Introduced predators, Native species, *Lithobates catesbeianus*

INTRODUCTION

Invasive non-native predators have been introduced into many countries, significantly impacting native biota through direct consumption (*Goldschmidt, Witte & Wanink, 1993*; *Kenis et al., 2009; Sugiura, 2016; David et al., 2017*). Many native species are vulnerable to predation by non-native species (*Goldschmidt, Witte & Wanink, 1993; Doherty et al., 2016; Sugiura, 2016*) because they share a much shorter evolutionary history with these non-native predators (*Fritts & Rodda, 1998; Strauss, Lau & Carroll, 2006; Carthey & Banks, 2014*). However, some native species can evade or repel non-native predators using pre-existing anti-predator strategies (*Davis, Epp & Gabor, 2012; Carthey & Banks, 2014; Sugiura & Date, 2022*). Native species have evolved chemical, physical, or morphological defenses against native predators (*Eisner, 2003; Eisner, Eisner & Siegler, 2005; Sugiura,*

Submitted 15 December 2023 Accepted 19 March 2024 Published 16 April 2024

Corresponding author Shinji Sugiura, ssugiura@people.kobe-u.ac.jp, sugiura.shinji@gmail.com

Academic editor Nicanor González-Morales

Additional Information and Declarations can be found on page 10

DOI 10.7717/peerj.17214

© Copyright 2024 Sugiura and Hayashi

Distributed under Creative Commons CC-BY 4.0

OPEN ACCESS

2020a), and some of these pre-existing anti-predator strategies can protect native species from non-native predators (*Davis, Epp & Gabor, 2012; Sugiura & Date, 2022*). However, only a few studies have examined the defense mechanisms native species employ against non-native predators, particularly in comparison to their effectiveness against native predators (*Davis, Epp & Gabor, 2012; Sugiura & Date, 2022*).

The American bullfrog, Aquarana catesbeiana (Shaw) (= Rana catesbeiana Shaw = Lithobates catesbeianus (Shaw)) (Anura: Ranidae), is native to eastern North America (Ficetola, Thuiller & Miaud, 2007). Aquarana catesbeiana has been intentionally introduced to western North America, South America, Europe, and East-Southeast Asia (e.g., Ficetola, Thuiller & Miaud, 2007). Aquarana catesbeiana was introduced to Japan from the United States as a food resource in 1918, subsequently escaped from breeding farms, and has since established populations in ponds, lakes, and paddy fields across Japan (Ota, 2002; Matsui & Maeda, 2018). Female bullfrogs lay eggs in ponds and lakes (Govindarajulu, Price & Anholt, 2006), and the larvae feed on tiny invertebrates and algae in water (Ruibal & Laufer, 2012). Postmetamorphic juveniles and adults, abundant in and around ponds, can swallow smaller animals (e.g., Bruneau & Magnin, 1980; Flynn, Kreofsky & Sepulveda, 2017; Oda et al., 2019). Previous studies have suggested that the invasion of bullfrogs reduced native terrestrial and aquatic animal populations through direct predation (Kats & Ferrer, 2003; Li et al., 2011), altered the structure of native aquatic communities (Gobel, Laufer & Cortizas, 2019), and affected the behavior of native animals in invaded areas (Silveira & Guimarães, 2021). Many studies have investigated the gut or stomach contents of A. catesbeiana juveniles and adults, revealing how often they consume native animal species (e.g., Silva et al., 2009; Barrasso et al., 2009; Flynn, Kreofsky & Sepulveda, 2017; Oda et al., 2019; Matsumoto, Suwabe & Karube, 2020). When a native animal species was found in bullfrog gut or stomach contents, many studies concluded that non-native bullfrogs could have negatively impacted the native animal species (*Hirai, 2005*; *Wu et al., 2005*; Hirai & Inatani, 2008; Silva et al., 2009; Barrasso et al., 2009; Oda et al., 2019; Nakamura & Tominaga, 2021). However, the finding of a native species in bullfrog gut or stomach contents does not always indicate that bullfrogs frequently prey on that species. For example, high densities of a native animal species can increase encounters with bullfrogs and/or successful predation events by bullfrogs, even when the predation success on the native species by bullfrogs is extremely low. Therefore, it is important to observe defensive responses of native species to bullfrogs to estimate the potential impacts of non-native bullfrogs on native species accurately. However, only a few studies have investigated how native species can defend against non-native bullfrogs (Sugiura & Date, 2022).

Adults of whirligig beetles (Coleoptera: Gyrinidae) swim and feed on other arthropods on the water surface of ponds, lakes, and streams (*Sato, 1997a; Beutel & Roughley, 2005; Yee & Kehl, 2015*). They lay eggs on the submerged parts of plants, their hatched larvae consume other arthropods in water, and the mature larvae emerge onto land to pupate in soil (*Beutel & Roughley, 2005*). Because whirligig beetles are dependent on water, they are potentially vulnerable to aquatic predators such as fish (*van der Eijk, 1986*), newts (*Roşca et al., 2013*), frogs (*Korschgen & Moyle, 1955; Stewart & Sandison, 1972; McKamie & Heidt, 1974*), birds (*Ikeda, 1956*), and backswimmers (*Härlin et al., 2005*). Whirligig beetles have evolved various types of anti-predator strategies to evade these predators (Scrimshaw & Kerfoot, 1987; Beutel & Roughley, 2005; Dettner, 2019). For example, the rapid swimming, turning, diving, and aggregation behavior of whirligig beetle adults can reduce their predation risk (Heinrich & Vogt, 1980; Vulinec & Miller, 1989; Watt & Chapman, 1998; Fish & Nicastro, 2003; Romey, Walston & Watt, 2008). Additionally, adults of the whirligig beetle genera Gyrinus Geoffroy and Dineutes Macleay emit odoriferous fluids (including norsesquiterpenes; gyrinidal, isogyrinidal, gyrinidon, and gyrinidion) from a pair of pygidial glands (Meinwald, Opheim & Eisner, 1972; Newhart & Mumma, 1978; Eisner, Eisner & Siegler, 2005; Dettner, 2019) to deter aquatic predators such as newts (Benfield, 1972) and carnivorous fish (Benfield, 1972; Eisner & Aneshansley, 2000). Since whirligig beetles have been found in gut or stomach contents of the bullfrog A. catesbeiana (Raney & Ingram, 1941; Korschgen & Moyle, 1955; McKamie & Heidt, 1974; Sarashina, 2016; Laufer et al., 2021) and other frogs (Stewart & Sandison, 1972), they may be preyed upon by frogs in ponds. Although Miller, Hendry & Mumma (1975) suggested that chemicals from adult whirliging beetles are toxic to a frog species *Lithobates pipiens* (Schreber) (= Rana pipiens Schreber) (Anura: Ranidae), the effectiveness of chemical defenses against bullfrogs and other frogs has not been quantitatively investigated.

To test whether whirligig beetles can successfully defend against frogs, we examined the effectiveness of defenses of two Japanese whirligig beetle species, Gyrinus japonicus Sharp and Dineutus orientalis (Modeer), against the black-spotted pond frog Pelophylax nigromaculatus (Hallowell) (Anura: Ranidae) and the bullfrog A. catesbeiana under laboratory conditions. Both whirligig species, G. japonicus (Fig. 1A) and D. orientalis (Fig. 1B), are native to East Asia, including Japan, Korea, China, and Russia (Sato, 1997b; Sato, 1997c; Nakajima et al., 2020). Adults of both species swim on the lentic water surface (Sato, 1997b; Sato, 1997c; Mitamura et al., 2017; Nakajima et al., 2020) and rest on plant leaves floating on the water surface (Fig. 1; (Tsuzuki, Taniwaki & Inoda, 2000). Pelophylax nigromaculatus (Fig. 1C), also native to East Asia including Japan, Korea, and China (Komaki et al., 2015; Matsui & Maeda, 2018), frequently coexists with whirligig beetles G. japonicus and D. orientalis in ponds in Japan (Kawahara & Takahashi, 2001; Hayashi et al. 2006; Hoshizaki Green Foundation, 2006; Kawano et al., 2006). Because juveniles and adults of P. nigromaculatus prey on both terrestrial and aquatic insects (Hirai & Matsui, 1999; Sarashina, Yoshihisa & Yoshida, 2011; Sano & Shinohara, 2012; Sarashina, 2016), P. nigromaculatus potentially attacks G. japonicus and D. orientalis under field conditions. Furthermore, A. catesbeiana (Fig. 1D) has invaded ponds and lakes where native whirligig beetles are found in Japan (Kurasawa & Okino, 1975; Uematsu, 1982; Kawahara & Takahashi, 2001; Hayashi et al., 2006; Hoshizaki Green Foundation, 2006; Kawano et al., 2006; Endo & Sato, 2010; Mitamura & Yoshii, 2011). In this study, we explored the defensive responses of native whirliging beetles against P. nigromaculatus and A. catesbeiana and finally discussed the vulnerability of native whirliging beetles to invasive non-native bullfrogs.




Figure 1 Whirligig beetles and their potential predators in ponds. (A) An adult whirligig beetle *Gyrinus japonicus* on a leaf floating on water. (B) An adult whirligig beetle *Dineutus orientalis* on a leaf floating on water. (C) A native pond frog *Pelophylax nigromaculatus*. (D) A non-native bullfrog *Aquarana catesbeiana*. Photo credit: Shinji Sugiura.

Full-size DOI: 10.7717/peerj.17214/fig-1

MATERIALS AND METHODS

Sampling

We collected 30 adult *Gyrinus japonicus* (body weight: 10.0–22.7 mg; body length: 6.0–7.8 mm) and 30 adult *Dineutus orientalis* (body weight: 28.2–62.1 mg; body length: 9.3–11.4 mm) using D-frame nets from ponds in Hyogo, Okayama, and Shimane Prefectures in September–October 2022 and May–September 2023. Adult beetles were housed in plastic cases (length: 250 mm; width: 170 mm; height: 170 mm) with water (depth: 50 mm) under laboratory conditions (25 °C). Newly hatched nymphs of the cockroach *Shelfordella lateralis* (Walker) (Blattodea: Blattidae) were provided as prey. We measured the body weight and length of each beetle to the nearest 0.1 mg and 0.01 mm using an electronic balance (CPA64, Sartorius Japan K.K., Tokyo, Japan) and electronic slide calipers, respectively. We did not use the same individuals in different experiments.

We collected 30 adults and juveniles of *P. nigromaculatus* (body weight: 1,022.5–24,931.8 mg; snout–vent length: 24.6–65.5 mm) from ponds and grasslands in Hyogo, Okayama, and Shimane Prefectures in July–October 2022 and May–September 2023. We also collected 30 juveniles of *A. catesbeiana* (body weight: 3,087.3–89,130.0 mg; snout–vent length: 35.2–101.0 mm) from ponds in Hyogo Prefecture in October 2021, September 2022,

and May–September 2023. Although both juvenile and adult *A. catesbeiana* potentially attack adult whirligig beetles under field conditions, juvenile *A. catesbeiana* were used in this study because of their easy availability. Frogs were housed separately in plastic cages (length: 120 mm; width: 85–190 mm; height: 130 mm) under laboratory conditions (25 °C). Live cockroaches (*i.e.*, nymphs and adults of *S. lateralis*) and mealworms (*i.e.*, larvae of *Tenebrio molitor* Linnaeus (Coleoptera: Tenebrionidae)) were provided as prey. We measured the body weight and snout–vent length of each frog to the nearest 0.1 mg and 0.01 mm using an electronic balance (CPA64; Sartorius Japan K.K., Tokyo, Japan) and electronic slide calipers, respectively. Frogs heavier than 50 g were measured to the nearest 10 mg using an electronic balance (FX–1200i; A&D Company, Limited, Tokyo, Japan). We did not use the same individuals in different experiments. Because *A. catesbeiana* has been designated as an "invasive non-native species" in Japan (*Matsui & Maeda*, *2018*), we performed transportation, laboratory keeping, and behavioral experiments of *A. catesbeiana* with permission from the Kinki Regional Environmental Office of the Ministry of the Environment, Government of Japan (Number: 20000085).

Laboratory observations

Following previous studies (Sugiura, 2020b; Sugiura & Date, 2022), we observed the behavioral responses of the frogs (P. nigromaculatus and A. catesbeiana) to adults of whirliging beetles (G. japonicus and D. orientalis) under laboratory conditions (25 $^{\circ}$ C) in September–October 2022 and June–September 2023. First, we placed a frog in a plastic cage (length: 120 mm; width: 85–190 mm; height: 130 mm). We did not feed each frog for at least 24 h before our observation to standardize its hunger level (cf. Honma, Oku & Nishida, 2006; Sugiura, 2020b). Second, we placed a whirligig beetle in the cage with the frog. We recorded the behaviors of the frog and the whirligig beetle using a digital video camera (Handycam HDR-PJ790V; Sony, Tokyo, Japan) and a digital camera (iPhone 12 Pro Max; Apple Inc., Cupertino, CA, USA). We carefully reviewed the footage of recorded behavior under QuickTime Player version 10.5 to analyze how each frog attempted to attack a beetle. If a frog did not attack a beetle within 1 min, we considered the beetle ignored by the frog. When a frog attacked a beetle, we noted whether the frog took the beetle into its mouth. If the frog did take a beetle into its mouth, we then observed whether the frog spat the beetle out. In cases where a frog swallowed a beetle, we considered the beetle successfully eaten by the frog. For any whirligig beetle that was neither attacked nor swallowed, we determined it had been rejected by the frog. Because our focus was on the chemical or physical defenses of whirligig beetles against frogs in this study, we did not investigate whether whirligig beetles could escape frogs on the water surface. For laboratory observations, we used 30 G. japonicus (15 tested with P. nigromaculatus and 15 with A. catesbeiana), 30 D. orientalis (15 tested with P. nigromaculatus and 15 with A. catesbeiana), 30 P. nigromaculatus (15 tested with G. japonicus and 15 with D. orientalis), and 30 A. catesbeiana (15 tested with G. *japonicus* and 15 with *D. orientalis*). We determined the sample size based on the minimum number of whirligig beetles collected in the field. Beetles were haphazardly chosen to be provided to P. nigromaculatus and A. catesbeiana.

All experiments were performed in accordance with the Kobe University Animal Experimentation Regulations (Kobe University's Animal Care and Use Committee, No. 30–01, 2023–03). After completing all observations, we maintained individuals of *P. nigromaculatus* for use in other studies, while individuals of *A. catesbeiana* were euthanized by CO2 asphyxiation.

Data analysis

We used *t*-test to compare the body size (body weight and length) of whirligig beetles that were provided to *P. nigromaculatus* and *A. catesbeiana*. Welch's *t*-test was used due to the detection of unequal variances between the groups (cf. *Sokal & Rohlf, 2001*). We also used Fisher's exact test to compare the rejection rates between *P. nigromaculatus* and *A. catesbeiana* for each whirligig beetle species. Furthermore, we used generalized linear models (GLMs) with a binomial error distribution and logit link function to determine the effects of body size on the probability of rejection of whirligig beetles by frogs (cf. *Sugiura, 2018*). The rejection (1) or predation (0) of a whirligig beetle (*G. japonicus* or *D. orientalis*) by a frog was used as the response variable. Beetle weight, frog weight, and the beetle weight × frog weight interaction were used as explanatory variables. All analyses were performed at the 0.05 significance level using R version 4.3.0 (*R Core Team, 2023*).

RESULTS

Almost all individuals of *P. nigromaculatus* attacked adults of *G. japonicus* (Table 1; Fig. 2). Nine frogs (60%) successfully swallowed adults of *G. japonicus* (Table 1; Fig. 2). However, five frogs (36%) rejected adults of *G. japonicus* after attacking them (Table 1; Fig. 2); two frogs stopped attacking the beetles immediately after their tongues contacted them, while three frogs spat out the beetles within 2 s of taking them into their mouths (Figs. 2, 3A). The body size of *G. japonicus* and *P. nigromaculatus* did not significantly influence the rejection rate of *G. japonicus* by *P. nigromaculatus* (Table 2).

All individuals of *P. nigromaculatus* attacked adults of *D. orientalis* (Table 1; Fig. 2). Nine frogs (60%) successfully swallowed adults of *D. orientalis* (Table 1; Fig. 2). However, six frogs (40%) rejected adults of *D. orientalis* after attacking them (Table 1); one frog stopped attacking the beetle immediately after its tongue contacted it, while five frogs spat out the beetles within 2 s of taking them into their mouths (Figs. 2, 3B). The body size of *D. orientalis* and *P. nigromaculatus* did not significantly influence the rejection rate of *D. orientalis* by *P. nigromaculatus* (Table 2).

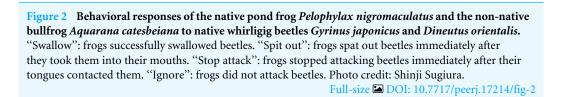
All individuals of *A. catesbeiana* attacked and swallowed adults of *G. japonicus* and *D. orientalis* (Table 1; Fig. 2). No bullfrogs rejected the beetles after attacking them. The GLM analyses were not conducted on *A. catesbeiana*, as no individuals rejected the beetles.

The body weights and lengths of *G. japonicus* provided to *P. nigromaculatus* did not significantly differ from those provided to *A. catesbeiana* (*t*-test, P = 0.85-1.00). The body weights of *D. orientalis* (mean \pm standard errors, 38.5 \pm 2.2 mg) provided to *P. nigromaculatus* significantly differed from those of *D. orientalis* (45.1 \pm 1.9 mg) provided to *A. catesbeiana* (*t*-test, P = 0.03), although the body lengths of *D. orientalis* given to

Frog species	Beetle species	Attack			Ignore	Total
		Swallow	Spit out	Stop attack	_	
Pelophylax nigromaculatus	Gyrinus japonicus	9	3	2	1	15
	Dineutus orientalis	9	5	1	0	15
Aquarana catesbeiana	Gyrinus japonicus	15	0	0	0	15
	Dineutus orientalis	15	0	0	0	15

 Table 1
 Behavioral responses of frogs to whirligig beetles.

Dineutus orientalis15000SwallowStop attackSpit outIgnoreImage: G. japonicusIgnorePelophylax nigromaculatusD. orientalisImage: G. japonicusImage: Relation of the second sec



20

40

60

Frog responses (%)

D. orientalis

0

P. nigromaculatus did not significantly differ from those given to *A. catesbeiana* (*t*-test, P = 0.14).

The rejection rates of whirligig beetles significantly differed between the two frog species, *P. nigromaculatus* and *A. catesbeiana* (Fisher's exact test: *G. japonicus*, P = 0.0169; *D. orientalis*, P = 0.0169).

DISCUSSION

Aquarana catesbeiana

Some native species can survive the predation pressures of non-native species by using pre-existing anti-predator strategies (*Davis, Epp & Gabor, 2012; Carthey & Banks, 2014;*

n = 15

100

80




Figure 3 The native pond frog *Pelophylax nigromaculatus* rejecting native whirligig beetles. (A) A frog rejecting an adult *Gyrinus japonicus*. (B) A frog rejecting an adult *Dineutus orientalis*. Each frog spat out the whirligig beetle immediately after taking it into the mouth. Photo credit: Shinji Sugiura. Full-size DOI: 10.7717/peerj.17214/fig-3

 Table 2
 Results of generalized linear models (GLMs) identifying factors affecting whether the native pond frog *Pelophylax nigromaculatus* rejected whirliging beetles.

Beetle species	Response variable	Explanatory variable	Coefficient estimate	SE	z value	P value
Gyrinus japonicus	Rejection	Intercept	-24.51	19.92	-1.23	0.219
		Beetle size (weight)	1.598	1.263	1.265	0.206
		Frog size (weight)	0.005521	0.005701	0.969	0.333
		Beetle size \times frog size	-0.0003592	0.0003535	-1.016	0.310
Dineutus orientalis	Rejection	Intercept	22.06	21.50	1.026	0.305
		Beetle size (weight)	-0.4700	0.5703	-0.824	0.410
		Frog size (weight)	-0.003471	0.004905	-0.708	0.479
		Beetle size \times frog size	0.00006821	0.0001344	0.507	0.612

Sugiura & Date, 2022). To test how native whirligig beetles defend against native and nonnative predators, we investigated the defensive effectiveness of native *G. japonicus* and *D. orientalis* against native *P. nigromaculatus* and non-native *A. catesbeiana* under laboratory conditions. While some adults of *G. japonicus* and *D. orientalis* could successfully defend against *P. nigromaculatus*, none could evade predation by *A. catesbeiana*. The chemical defenses of *G. japonicus* and *D. orientalis* provided some protection against individuals of *P. nigromaculatus* but were entirely ineffective against *A. catesbeiana*. Consequently, pre-existing anti-predator strategies of *G. japonicus* and *D. orientalis* failed to repel *A. catesbeiana*.

Whirligig beetles can be attacked and eaten by various types of aquatic predators such as fish (*van der Eijk, 1986*), amphibians (*Korschgen & Moyle, 1955*; *Stewart & Sandison, 1972*; *McKamie & Heidt, 1974*), birds (*Ikeda, 1956*), and arthropods (*Härlin et al., 2005*). Whirligig beetles have evolved various defense strategies to deter these aquatic predators (*Beutel & Roughley, 2005*). Rapid swimming, turning, diving, and aggregation behaviors of whirligig beetle adults (*Heinrich & Vogt, 1980*; *Vulinec & Miller, 1989*; *Fish & Nicastro, 2003*) function as "primary defenses" before predators physically contact them (definition in *Ruxton et al., 2018*). Chemicals emitted by whirligig beetle adults (*Benfield, 1972*; *Eisner & Aneshansley, 2000*) act as "secondary defenses" once predators physically contact them (definition in *Ruxton et al., 2018*). In this study, we focused on the secondary defenses of adult whirligig beetles but did not investigate the escape behavior of whirligig beetles on the water surface. Because the primary defenses of adult whirligig beetles may play important roles in escaping from frogs, the defense success rates in our observations may be underestimated.

Previous studies have shown that chemicals prevent whirligig beetle adults from being preyed upon by fish and newts (Benfield, 1972; Eisner & Aneshansley, 2000). In this study, we showed that some individuals of *P. nigromaculatus* rejected whirligig beetle species G. japonicus or D. orientalis. Some frogs stopped attacking whirligig beetles immediately after their tongues contacted them, while others spat them out within 2 s of taking them into their mouths. These behaviors have frequently been observed in *P. nigromaculatus* as a rejection of chemically defended insects (Sugiura, 2018; Sugiura & Hayashi, 2023). Therefore, norsesquiterpenes (e.g., gyrinidal, isogyrinidal, gyrinidon, and gyrinidion) emitted by adults of G. japonicus and D. orientalis could play an important role in deterring P. nigromaculatus. Although previous studies indicated that prey or frog size could influence the success of prey chemical defenses against frogs (Sugiura & Sato, 2018; Sugiura, 2018; Sugiura & Tsujii, 2022), we could not detect any effects of whirliging beetle and/or frog size on the defensive success against P. nigromaculatus in this study. Other factors, such as variation in beetle chemicals, may influence the defensive success of whirligig beetles. In addition, no adults of whirligig beetles have been found in the gut or stomach contents of field-collected P. nigromaculatus (Hirai & Matsui, 1999; Sarashina, Yoshihisa & Yoshida, 2011; Sano & Shinohara, 2012; Sarashina, 2016), suggesting that defensive behaviors (e.g., rapid swimming, turning, and diving) as well as chemicals of adult G. japonicus and D. orientalis may play important roles in escaping from *P. nigromaculatus* in ponds and lakes.

Whirligig beetles were found in the gut or stomach contents of *A. catesbeiana* in both bullfrogs' native habitats (*Raney & Ingram, 1941*; *Korschgen & Moyle, 1955*; *McKamie & Heidt, 1974*) and invaded areas (*Sarashina, 2016*; *Laufer et al., 2021*). In Japan, the native whirligig beetle species *D. orientalis* was found in the gut content of a field-collected *A. catesbeiana* (*Sarashina, 2016*), suggesting that *A. catesbeiana* preyed on *D. orientalis* under field conditions. Our laboratory observations showed that all adults of *G. japonicus* and *D. orientalis* were swallowed by juvenile *A. catesbeiana* (Table 1; Fig. 2). Adult bullfrogs, with a snout–vent length (SVL) of 111–183 mm (*Matsui & Maeda, 2018*), were much larger than the juveniles used in this study (SVL 35.2–101.0 mm), suggesting that bullfrogs of any size can easily eat whirligig beetles. The chemical and other secondary defenses of *G. japonicus* and *D. orientalis* are not able to deter *A. catesbeiana*. Because other species of the genera *Gyrinus* and *Dineutus* are found in *A. catesbeiana*'s native distribution range (*Roberts, 1985*; *Oygur & Wolfe, 1991*), *A. catesbeiana* has an evolutionary history with beetles of the genera *Gyrinus* and *Dineutus* that enables it to counter their chemical defenses. However, the

East Asian species *G. japonicus* and *D. orientalis* may not share sufficient history with *A. catesbeiana* to strengthen their defenses against it.

CONCLUSIONS

Our results indicate that native whirligig beetles are vulnerable to predation by non-native bullfrogs in local ponds and lakes across Japan. Despite this, historical evidence suggests that adult *G. japonicus* and *D. orientalis* have temporally coexisted with *A. catesbeiana* in the same habitats within Japan (*Kurasawa & Okino, 1975; Uematsu, 1982; Kawahara & Takahashi, 2001; Hayashi et al., 2006; Hoshizaki Green Foundation, 2006; Kawano et al., 2006; Endo & Sato, 2010; Mitamura & Yoshii, 2011*). Further research is needed to explore whether native whirligig beetles can persist under the predation pressures of *A. catesbeiana* under field conditions.

ACKNOWLEDGEMENTS

We thank K. Okai and T. Tokuhira for providing us with information on the sampling of whirligig beetles. We also thank T. Daijima and H. Uchida for their help in maintaining the frogs. We utilized an artificial intelligence chatbot, GPT-4 (https://chat.openai.com), for manuscript correction.

ADDITIONAL INFORMATION AND DECLARATIONS

Funding

This study was supported by a Grant-in-Aid for Scientific Research (JSPS KAKENHI Grant number JP19K06073) and funds from the Hoshizaki Green Foundation. The funders had no role in study design, data collection and analysis, decision to publish, or preparation of the manuscript.

Grant Disclosures

The following grant information was disclosed by the authors: Scientific Research (JSPS KAKENHI): JP19K06073. The Hoshizaki Green Foundation.

Competing Interests

The authors declare there are no competing interests.

Author Contributions

- Shinji Sugiura conceived and designed the experiments, performed the experiments, analyzed the data, prepared figures and/or tables, authored or reviewed drafts of the article, and approved the final draft.
- Masakazu Hayashi conceived and designed the experiments, prepared figures and/or tables, authored or reviewed drafts of the article, and approved the final draft.

Animal Ethics

The following information was supplied relating to ethical approvals (i.e., approving body and any reference numbers):

The authors performed the experiments in accordance with the Kobe University Animal Experimentation Regulations (Kobe University's Animal Care and Use Committee, No. 30–01, 2023–03).

Field Study Permissions

The following information was supplied relating to field study approvals (i.e., approving body and any reference numbers):

Kinki Regional Environmental Office of the Ministry of the Environment, Government of Japan (Number: 20000085).

Data Availability

The following information was supplied regarding data availability:

The raw data are available at figshare: Sugiura, Shinji; Hayashi, Masakazu (2024). Data from: Defenses of whirligig beetles against native and invasive frogs. figshare. Dataset. https://doi.org/10.6084/m9.figshare.24746151.

Supplemental Information

Supplemental information for this article can be found online at http://dx.doi.org/10.7717/peerj.17214#supplemental-information.

REFERENCES

- **Barrasso DA, Cajade R, Nenda S, Baloriani G, Herrera R. 2009.** Introduction of the American bullfrog *Lithobates catesbeianus* (Anura: Ranidae) in natural and modified environments: an increasing conservation problem in Argentina. *South American Journal of Herpetology* **4**(1):69–75 DOI 10.2994/057.004.0109.
- Benfield EF. 1972. A defensive secretion of *Dineutes discolor* (Coleoptera: Gyrinidae). Annals of the Entomological Society of America 65(6):1324–1327 DOI 10.1093/aesa/65.6.1324.
- Beutel RG, Roughley RE. 2005. Gyrinidae Latreille, 1810. In: Beutel RG, Kristensen NP, eds. Handbook of zoology (Vol. IV) Arthropoda: Insecta, Part 38, Coleoptera (Vol. 1), morphology and systematics (Archostemata, Adephaga, Myxophaga, Polyphaga (partim)). Berlin, New York: Walter De Gruyter, 55–64.
- Bruneau M, Magnin E. 1980. Croissance, nutrition et reproduction de souaouarons Rana catesbeiana Shaw (Amphibia Anura) des Laurentides au nord de Montréal. Canadian Journal of Zoology 58(2):175–183 DOI 10.1139/z80-019.
- Carthey AJR, Banks PB. 2014. Naïveté in novel ecological interactions: lessons from theory and experimental evidence. *Biological Reviews* 89(4):932–949 DOI 10.1111/brv.12087.
- David P, Thébault E, Anneville O, Duyck PF, Chapuis E. 2017. Impacts of invasive species on food webs: a review of empirical data. *Advances in Ecological Research* 56:1–60 DOI 10.1016/bs.aecr.2016.10.001.

- Davis DR, Epp KJ, Gabor CR. 2012. Predator generalization decreases the effect of introduced predators in the San Marcos salamander, *Eurycea nana. Ethology* 118(12):1191–1197 DOI 10.1111/eth.12025.
- Dettner K. 2019. Defenses of water insects. In: Del-Claro K, Guillermo R, eds. Aquatic insects. Switzerland, AG: Springer, Cham, 191–262 DOI 10.1007/978-3-030-16327-3_9.
- **Doherty TS, Glen AS, Nimmo DG, Ritchie EG, Dickman CR. 2016.** Invasive predators and global biodiversity loss. *Proceedings of the National Academy of Sciences of the United States of America* **113(40)**:11261–11265 DOI 10.1073/pnas.1602480113.
- **Eisner T. 2003.** *For love of insects.* Cambridge: The Belknap Press of the Harvard University Press.
- **Eisner T, Aneshansley DJ. 2000.** Chemical defense: aquatic beetle (*Dineutes hornii*) vs. fish (*Micropterus salmoides. Proceedings of the National Academy of Sciences of the United States of America* **97(21)**:11313–11318 DOI 10.1073/pnas.190335397.
- Eisner T, Eisner M, Siegler M. 2005. Secret weapons: defenses of insects, spiders, scorpions, and other many-legged creatures. Cambridge: The Belknap Press of the Harvard University Press.
- Endo Y, Sato M. 2010. A study of water quality and biota to improve the environment of Hyotaro Pond at the University of Tsukuba. *University of Tsukuba Technical Report* 30:67–72 (in Japanese with English abstract).
- **Ficetola GF, Thuiller W, Miaud C. 2007.** Prediction and validation of the potential global distribution of a problematic alien invasive species—the American bullfrog. *Diversity and Distributions* **13(4)**:476–485 DOI 10.1111/j.1472-4642.2007.00377.x.
- **Fish FE, Nicastro AJ. 2003.** Aquatic turning performance by the whirligig beetle: constraints on maneuverability by a rigid biological system. *The Journal of Experimental Biology* **206(1)**:1649–1656 DOI 10.1242/jeb.00305.
- Flynn LM, Kreofsky TM, Sepulveda AJ. 2017. Introduced American bullfrog distribution and diets in Grand Teton National Park. *Northwest Science* **91**(3):244–256 DOI 10.3955/046.091.0305.
- Fritts TH, Rodda GH. 1998. The role of introduced species in the degradation of island ecosystems: a case history of Guam. *Annual Review of Ecology and Systematics* 29:113–140 DOI 10.1146/annurev.ecolsys.29.1.113.
- **Gobel N, Laufer G, Cortizas S. 2019.** Changes in aquatic communities recently invaded by a top predator: evidence of American bullfrogs in Aceguá, Uruguay. *Aquatic Sciences* **81**(1):8 DOI 10.1007/s00027-018-0604-1.
- **Goldschmidt T, Witte F, Wanink J. 1993.** Cascading effects of the introduced Nile perch on the detritivorous/phytoplanktivorous species in the sublittoral areas of Lake Victoria. *Conservation Biology* **7(3)**:686–700 DOI 10.1046/j.1523-1739.1993.07030686.x.
- **Govindarajulu P, Price WS, Anholt BR. 2006.** Introduced bullfrogs (*Rana catesbeiana*) in western Canada: has their ecology diverged? *Journal of Herpetology* **40(2)**:249–260 DOI 10.1670/68-05A.1.
- Härlin C, Henrikson BI, Stenson JAE, Svensson JE. 2005. Species-specific predation on gyrinid beetles by the backswimmer, *Notonecta glauca. Internationale Vereinigung*

für Theoretische und Angewandte Limnologie: Verhandlungen **29(2)**:717–721 DOI 10.1080/03680770.2005.11902772.

- Hayashi M, Yamauchi T, Teraoka S, Nakano H, Kawano K. 2006. Records on freshwater invertebrate and vertebrate of reservoirs in Hirata Area, Izumo City, Shimane Prefecture, Japan. *Bulletin of the Hoshizaki Green Foundation* **9**:39–55 (in Japanese with English abstract).
- Heinrich B, Vogt FD. 1980. Aggregation and foraging behavior of whirligig beetles (Gyrinidae). *Behavioral Ecology and Sociobiology* 7(3):179–186 DOI 10.1007/BF00299362.
- Hirai T. 2005. On the giant water bug, *Lethocerus deyrolli*, found in stomach contents of a bullfrog, *Rana catesbeiana*. *Bulletin of Kansai Organization for Nature Conservation* 27(1):57–58 (in Japanese with English summary).
- Hirai T, Inatani Y. 2008. Predation by *Rana catesbeiana* on an adult male of *R. porosa brevipoda*. *Bulletin of the Herpetological Society of Japan* 2008(1):6–7 (in Japanese).
- Hirai T, Matsui M. 1999. Feeding habits of the pond frog, *Rana nigromaculata*, inhabiting rice fields in Kyoto, Japan. *Copeia* 1999(4):940–947 DOI 10.2307/1447969.
- Honma A, Oku S, Nishida T. 2006. Adaptive significance of death feigning posture as a specialized inducible defence against gape-limited predators. *Proceedings of the Royal Society B* 273(1594):1631–1636 DOI 10.1098/rspb.2006.3501.
- **Hoshizaki Green Foundation. 2006.** Records on invertebrate and vertebrate of reservoirs in Hirata Area, Izumo City, Shimane Prefecture, Japan. *Bulletin of the Hoshizaki Green Foundation* **9**:1–12 (in Japanese with English abstract).
- **Ikeda S. 1956.** The food habits of Japanese birds. *Ornithological and Mammalogical Report* **15**:1–95 (in Japanese).
- Kats LB, Ferrer RP. 2003. Alien predators and amphibian declines: review of two decades of science and the transition to conservation. *Diversity and Distributions* **9**(2):99–110 DOI 10.1046/j.1472-4642.2003.00013.x.
- **Kawahara N, Takahashi H. 2001.** Progress after the creation of a biotope pond for the restoration of the lakeshore. *Kahokugata Lake Science* **4**:1–16 (in Japanese).
- Kawano K, Nakano H, Hayashi M, Yamauchi T. 2006. Aquatic insects in the ponds of Hirata Area (Izumo City) in Shimane Prefecture, Japan. *Bulletin of the Hoshizaki Green Foundation* 9:13–37 (in Japanese with English abstract).
- Kenis M, Auger-Rozenberg MA, Roques A, Timms L, Péré C, Cock MJW, Settele J, Augustin S, Lopez-Vaamonde C. 2009. Ecological effects of invasive alien insects. *Biological Invasions* 11(1):21–45 DOI 10.1007/s10530-008-9318-y.
- Komaki S, Igawa T, Lin SM, Tojo K, Min MS, Sumida M. 2015. Robust molecular phylogeny and palaeodistribution modelling resolve a complex evolutionary history: glacial cycling drove recurrent mtDNA introgression among *Pelophylax* frogs in East Asia. *Journal of Biogeograph* **42**(11):2159–2171 DOI 10.1111/jbi.12584.
- **Korschgen LJ, Moyle DL. 1955.** Food habits of the bullfrog in central Missouri farm ponds. *The American Midland Naturalist* **54**(2):332–341 DOI 10.2307/2422571.
- Kurasawa H, Okino T. 1975. List of animal and plant species of Lake Suwa. *Journal of the Faculty of Science, Shinshu University* 10(2):85–104.

- Laufer G, Gobel N, Berazategui M, Zarucki M, Cortizas S, Soutullo A, Martinez-Debat C, de Sá RO. 2021. American bullfrog (*Lithobates catesbeianus*) diet in Uruguay compared with other invasive populations in Southern South America. *North-Western Journal of Zoology* 17:196–203.
- Li Y, Ke Z, Wang Y, Blackburn TM. 2011. Frog community responses to recent American bullfrog invasions. *Current Zoology* 57(1):83–92 DOI 10.1093/czoolo/57.1.83.
- Matsui M, Maeda N. 2018. Encyclopedia of Japanese frogs. Tokyo: Bun-ichi Sogo Shuppan.
- Matsumoto R, Suwabe S, Karube H. 2020. Diet of *Xenopus laevis* and *Lithobates catesbeianus* trapped in Nakaogino Area, Atsugi, Kanagawa Prefecture, Japan. *Bulletin of the Kanagawa Prefectural Museum (Natural Science)* **49**:85–99 (in Japanese with English abstract).
- McKamie JA, Heidt GA. 1974. A comparison of spring food habits of the bullfrog, *Rana catesbeiana*, in three habitats of central arkansas. *The Southwestern Naturalist* 19(1):107–111 DOI 10.2307/3669796.
- Meinwald J, Opheim K, Eisner T. 1972. Gyrinidal: a sesquiterpenoid aldehyde from the defensive glands of gyrinid beetles. *Proceedings of the National Academy of Sciences of the United States of America* 69(5):1208–1210 DOI 10.1073/pnas.69.5.1208.
- Miller JR, Hendry LB, Mumma RO. 1975. Norsesquiterpenes as defensive toxins of whirligig beetles (Coleoptera: Gyrinidae). *Journal of Chemical Ecology* 1(1):59–82 DOI 10.1007/BF00987720.
- Mitamura T, Hirasawa K, Yoshii S, Kitano T. 2017. *The handbook of Japanese aquatic insect, volume 1: Coleoptera*. Tokyo: Bunichi-Sogo-Shuppan(in Japanese).
- Mitamura T, Yoshii S. 2011. Aquatic insects in Nanko, Shirakawa, Fukushima. *Journal of the Center for Regional Affairs, Fukushima University* 22(2):66–67 (in Japanese).
- Nakajima J, Hayashi M, Ishida K, Kitano T, Yoshitomi H. 2020. Aquatic Coleoptera and *Hemiptera of Japan*. Tokyo: Bunichi-Sogo Shuppan (in Japanese).
- Nakamura Y, Tominaga A. 2021. Diet of the American bullfrog *Lithobates catesbeianus* naturalized on Okinawajima, Ryukyu Archipelago, Japan. *Current Herpetology* **40(1)**:40–53 DOI 10.5358/hsj.40.40.
- Newhart AT, Mumma RO. 1978. High-pressure liquid chromatographic techniques for the separation and quantification of norsesquiterpenes from gyrinids. *Journal of Chemical Ecology* **4**(5):503–510 DOI 10.1007/BF00988914.
- Oda FH, Guerra V, Grou E, de Lima LD, Proença HC, Gambale PG, Takemoto RM,Teixeira CP, Campião KM, Ortega JCG. 2019. Native anuran species as prey ofinvasive American bullfrog Lithobates catesbeianus in Brazil: a review with newpredation records. Amphibian & Reptile Conservation 13(2):217–226.
- **Ota H. 2002.** *Rana catesbeiana*. In: The Ecological Society of Japan, ed. *Handbook of alien species in Japan*. Tokyo: Chijinshokan, 106 (in Japanese).
- **Oygur S, Wolfe GW. 1991.** Classification, distribution, and phylogeny of North American (North to Mexico) species of *Gyrinus* Müller (Coleoptera: Gyrinidae). *Bulletin of the American Museum of Natural History* **207**:1–97.

- **R Core Team. 2023.** R: a language and environment for statistical computing. Vienna: R Foundation for Statistical Computing..
- Raney EC, Ingram WM. 1941. Growth of tagged frogs (*Rana catesbeiana* Shaw and *Rana clamitans* Daudin) under natural conditions. *The American Midland Naturalist* 26(1):201–206 DOI 10.2307/2420767.
- **Roberts CH. 1985.** The species of *Dineutes* of America North of Mexico. *Transactions of the American Entomological Society* **22(3)**:279–288.
- **Roșca I, Gherghe I, Strugariu A, Zamfirescu ŞR. 2013.** Feeding ecology of two newt species (*Triturus cristatus* and *Lissotriton vulgaris*) during the reproduction season. *Knowledge & Management of Aquatic Ecosystems* **408**:05 DOI 10.1051/kmae/2013040.
- Romey WL, Walston AR, Watt PJ. 2008. Do 3-D predators attack the margins of 2-D selfish herds? *Behavioral Ecology* 19(1):74–78 DOI 10.1093/beheco/arm105.
- Ruibal M, Laufer G. 2012. Bullfrog *Lithobates catesbeianus* (Amphibia: Ranidae) tadpole diet: description and analysis for three invasive populations in Uruguay. *Amphibia-Reptilia* 33(3–4):355–363 DOI 10.1163/15685381-00002838.
- **Ruxton GD, Allen WL, Sherratt TN, Speed MP. 2018.** *Avoiding attack: the evolutionary ecology of crypsis, aposematism, and mimicry. Second edition.* Oxford: Oxford University Press.
- Sano M, Shinohara M. 2012. Species comparison of frogs food habits during mating seasons in Uenohara, Yamanashi Pref. Japan. Bulletin of Teikyo University of Science and Technology 8:110–111 (in Japanese with English summary).
- **Sarashina M. 2016.** Predation impacts and feeding ecology of invasive frogs in Hokkaido, Japan. Ph.D. Dissertation, Rakuno Gakuen University (in Japanese with English abstract).
- Sarashina M, Yoshihisa Y, Yoshida T. 2011. Stomach contents of invasive Black-spotted Pond frog (*Rana nigromaculata*) in urban landscape of Sapporo City. *Journal of Rakuno Gakuen University* 36(1):81–86 (in Japanese with English abstract).
- Sato M. 1997a. Gyrinidae in Japan [1]. Coleopterists' News 37:1–5 (in Japanese).
- Sato M. 1997b. Gyrinidae in Japan [2]. Coleopterists' News 38:1-2 (in Japanese).

Sato M. 1997c. Gyrinidae in Japan [3]. Coleopterists' News 39:1-4 (in Japanese).

- Scrimshaw S, Kerfoot WC. 1987. Chemical defenses of freshwater organisms: beetles and bugs. In: Kerfoot WC, Sih A, eds. *Predation: direct and indirect impacts on aquatic communities*. Hanover, New Hampshire: University Press of New England, 240–262.
- Silva ET, Reis EP, Feio RN, Filho OPR. 2009. Diet of the invasive frog *Lithobates catesbeianus* (Shaw, 1802) (Anura: Ranidae) in Viçosa, Minas Gerais state, Brazil. *South American Journal of Herpetology* **4(3)**:286–294 DOI 10.2994/057.004.0312.
- Silveira SS, Guimarães M. 2021. The enemy within: consequences of the invasive bullfrog on native anuran populations. *Biological Invasions* 23(2):373–378 DOI 10.1007/s10530-020-02385-4.
- **Sokal RR, Rohlf FJ. 2001.** *Biometry: the principles and practice of statistics in biological research.* Third edition. New York: W. H. Freeman and Company.
- Stewart MM, Sandison P. 1972. Comparative food habits of sympatric mink frogs, bull-frogs, and green frogs. *Journal of Herpetology* 6(3/4):241–244 DOI 10.2307/1562781.

- Strauss SY, Lau JA, Carroll SP. 2006. Evolutionary responses of natives to introduced species: what do introductions tell us about natural communities? *Ecology Letters* 9(3):357–374 DOI 10.1111/j.1461-0248.2005.00874.x.
- Sugiura S. 2016. Impacts of introduced species on the biota of an oceanic archipelago: the relative importance of competitive and trophic interactions. *Ecological Research* 31(2):155–164 DOI 10.1007/s11284-016-1336-0.
- **Sugiura S. 2018.** Anti-predator defences of a bombardier beetle: is bombing essential for successful escape from frogs? *PeerJ* 6:e5942 DOI 10.7717/peerj.5942.
- Sugiura S. 2020a. Predators as drivers of insect defenses. *Entomological Science* 23(3):316–337 DOI 10.1111/ens.12423.
- Sugiura S. 2020b. Active escape of prey from predator vent via the digestive tract. *Current Biology* 30(15):R867–R868 DOI 10.1016/j.cub.2020.06.026.
- Sugiura S, Date T. 2022. Bombardier beetles repel invasive bullfrogs. *PeerJ* 10:e13805 DOI 10.7717/peerj.13805.
- Sugiura S, Hayashi M. 2023. Bombardiers and assassins: mimetic interactions between unequally defended insects. *PeerJ* 11:e15380 DOI 10.7717/peerj.15380.
- Sugiura S, Sato T. 2018. Successful escape of bombardier beetles from predator digestive systems. *Biology Letters* 14(2):20170647 DOI 10.1098/rsbl.2017.0647.
- Sugiura S, Tsujii M. 2022. Male wasp genitalia as an anti-predator defense. *Current Biology* 32(24):R1336–R1337 DOI 10.1016/j.cub.2022.11.030.
- **Tsuzuki Y, Taniwaki A, Inoda T. 2000.** *The perfect manuals for breeding of aquatic insects, revised ed.* Tokyo: Data House (in Japanese).
- **Uematsu T. 1982.** Notes on some poikilothermal animals of Hashitani (Shinoe-cho). *Kagawa Seibutsu* **10**:19–24 (in Japanese).
- van der Eijk RH. 1986. Population dynamics of gyrinid beetles III. Survivals and adults. *Oecologia* 69(1):41–46 DOI 10.1007/BF00399035.
- Vulinec K, Miller MC. 1989. Aggregation and predator avoidance in whirligig beetles (Coleoptera: Gyrinidae). *Journal of the New York Entomological Society* 97(4):438–447.
- Watt PJ, Chapman R. 1998. Whirligig beetle aggregations: what are the costs and the benefits? *Behavioral Ecology and Sociobiology* **42(3)**:179–184 DOI 10.1007/s002650050429.
- Wu Z, Li Y, Wang Y, Adams MJ. 2005. Diet of introduced bullfrogs (*Rana catesbeiana*): predation on and diet overlap with native frogs on Daishan Island, China. *Journal of Herpetology* 39(4):668–674 DOI 10.1670/78-05N.1.
- Yee DA, Kehl S. 2015. Order Coleoptera. In: Thorp JH, Rogers C, eds. *Ecology and general biology: Thorp and Covich's freshwater invertebrates, vol 1, 4th edition.* Amsterdam: Academic Press Elsevier, 1003–1042.