Meet the Crab Team!



Mel Rickett

Melanie.Rickett@noaa.gov 206-526-4070



Alex Dowlin

Alexandra.Dowlin@noaa.gov

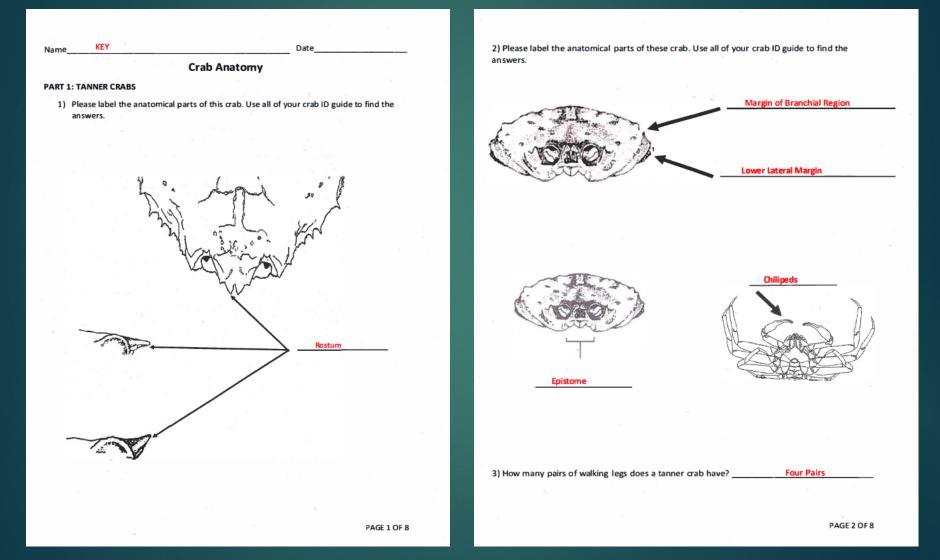
206-526-4213



Kristen Potwora

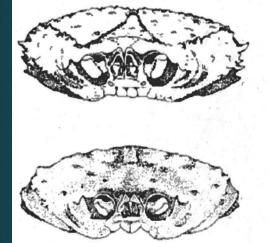
Kristen.Potwora@noaa.gov

206-526-6056



4) Match the Carapace to the character:

A) Lower Later Margin does NOT protrude beyond the margin of the brachial region.B) Lower lateral Margin protrudes beyond the margin of the brachial region.

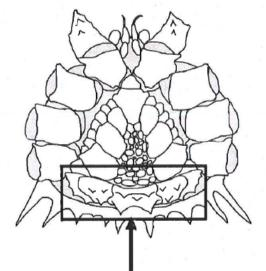


В

A

PART 2: KING CRABS

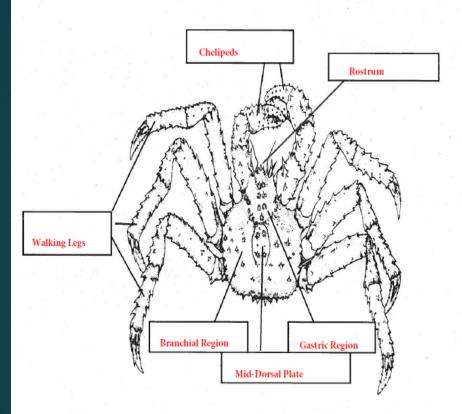
1) Please label the anatomical parts of this crab. Use all of your crab ID guide to find the answers.



Second Abdominal Segment

PAGE 3 OF 8

2) Please label the anatomical parts of this crab. Use all of your crab ID guide to find the answers.



3) How many walking legs does a king crab have?

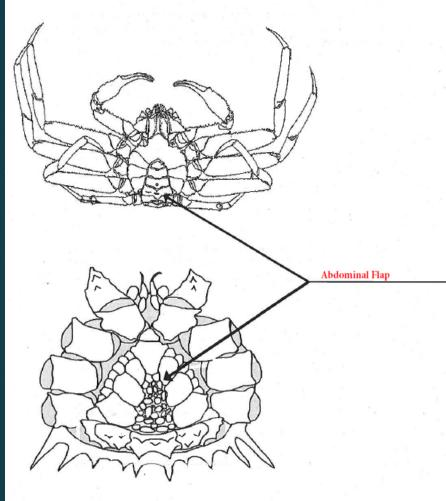
Three pairs

Rostrums

4) Match the correct rostrum with the correct second abdominal segment.

Part 3: Tanner and King Anatomy

1) Please label the anatomical part of these crabs. Use all of your crab ID guide to find the answers.



Part 4: Bonus Critical thinking question

Based on the knowledge you have gained use your species identification manual to answer the following questions (written text and/or sketches may be accepted):

 What are the two tanner crabs that occur at the deepest depths? What are the anatomical characteristics you have just reviewed that sets these deeper tanner species apart from the two other tanner species in your key?

Tanneri tanner crab (20-1500m) Angulatus tanner crab (75-1500m)

*Lower lateral margin of carapace NOT protruding beyond margin of branchial region

2) What are the two king crabs that occur in the deepest depths? What are the anatomical characteristics you have just reviewed that sets these deeper king species apart from the two other king species in your key?

Golden/Brown king crab (50-700m) Couesi king crab (200-1500m)

*Rostrum forked *Second abdominal segment covered by 3 plates

North Pacific Observer Program

CRABIDENTIFICATION

The Key Contains 20 Species or Species Groups

Eight Prohibited Species of Crab

- Must be measured and sexed by observers if found in species composition sample
- Twelve Non-Prohibited Species
- May not be consumed or retained on vessel

Prohibited Crab Species

Tanner Crabs

Shallow Water Tanner Crabs

- Bairdi Tanner crab
- Opilio Tanner crab

Deep Water Tanner Crabs

- Tanneri Tanner crab
- Angulatus Tanner crab

King Crabs

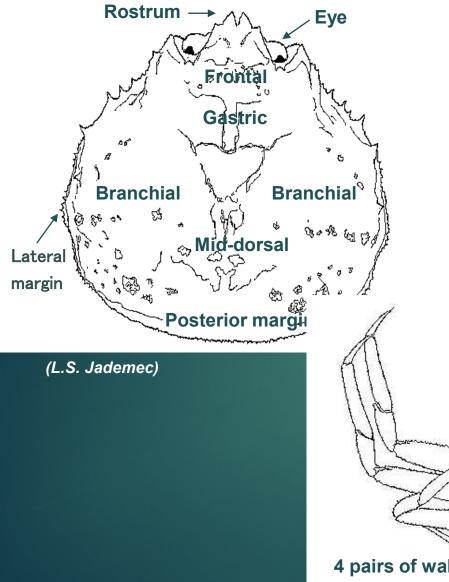
Shallow Water King Crabs

- Red King crab
- Blue King crab

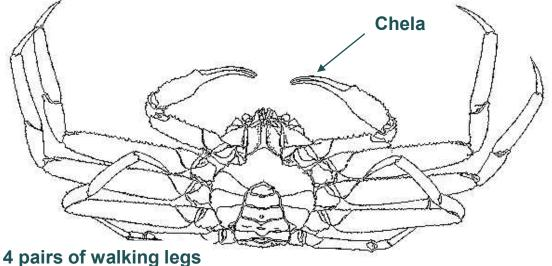
Deep Water King Crabs

- Brown King crab
- Couesi King crab

Anatomy of the Tanner Crab



Note: Look at
 Branchial Ridge vs.
 Branchial Region



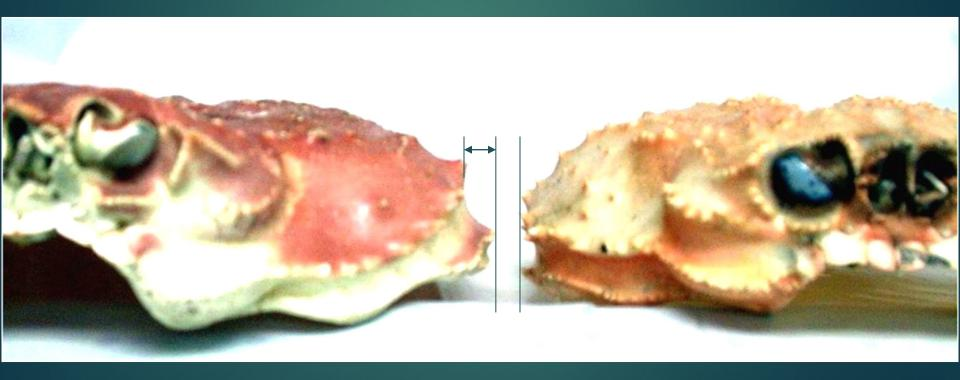
Shallow Vs. Deep Water Tanner Crab

	<u>Lower Lateral</u> <u>Margin</u>	<u>Branchial Ridges</u>	<u>Coloration</u>
Shallow Water	DOES protrude beyond Branchial region	Not Prominent	Ventral coloration light
Deep Water	Does NOT Protrude beyond Branchial region	Prominent Branchial ridge	Coloration uniform

Lower Lateral Margins

Shallow Water

Deep Water



Branchial Regions & Ridges

Shallow Water

Deep Water



Shallow Water Tanner Crab



Bairdi Tanner Crab

4 pairs of walking legs

Lower lateral margin protrudes beyond branchial region



Carapace wider than it is long



Epistome "M" Shaped





Tips of rostrum sharply pointed and tilted upward







Page 70 couplet 15

Bairdi Tanner Crab









Opilio Tanner Crab

4 pairs of walking legs

Lower lateral margin protrudes beyond branchial region



Width and length of carapace about equal



Epistome margin fairly straight & even



Tips of rostrum rounded and almost horizontal









Page 70 couplet 15

Opilio Tanner Crab







Opilio or Bairdi ???



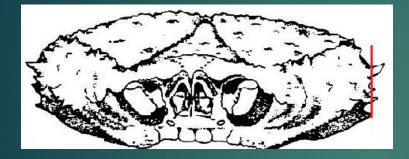
Deep Water Tanner Crab



Tanneri Tanner crab

4 pairs of walking legs

Lateral Margin does NOT protrude beyond branchial region





- Branchial region swollen with deep groove at mid line
- Prominent branchial ridges form a "U" with 2 spines at intersection





Tips of rostrum sharply pointed and tilted upward

Page 69 couplet 14

Tanneri Tanner crab



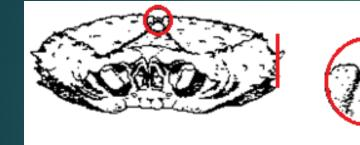


Angulatus Tanner Crab

• 4 pairs of walking legs

Lateral Margin does NOT protrude beyond branchial region

Branchial region slightly swollen with shallow groove and central ridge at mid line





Prominent branchial ridges form triangular point or "V" with a single spine at the intersection





Tips of rostrum rounded and usually horizontal

Angulatus Tanner Crab





Tanneri or Angulatus?

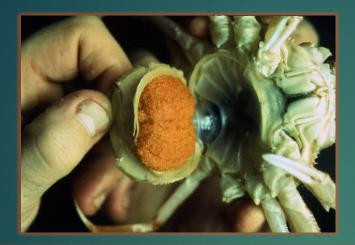




Determining the Sex of Tanner crabs



Female Tanner with Eggs



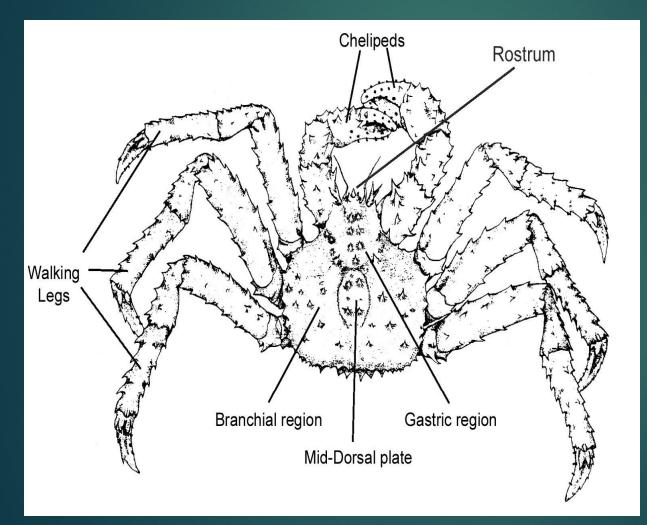


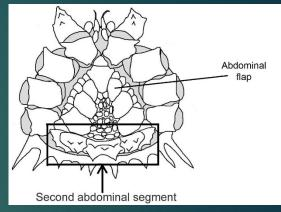


King Crab



King Crab Anatomy





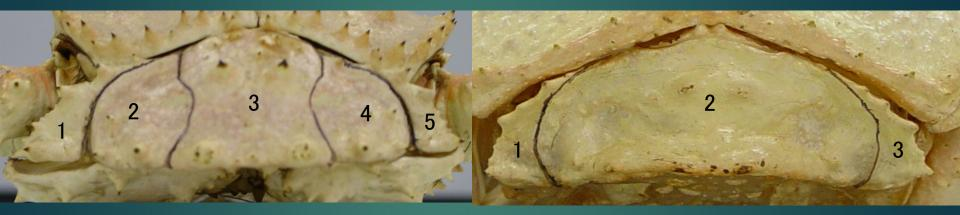
 Note: Second abdominal segment is on back of crab not bottom

Shallow Vs. Deep Water King Crab

Shallow Water	5 Abdominal plates on 2nd abdominal segment	Rostrum ending in a single thorn-like spine	NO ventral rostrum spine	Light ventral side
Deep Water	3 Abdominal plates on 2nd abdominal segment	Rostrum forked	Ventral rostrum spine	Dark ventral side

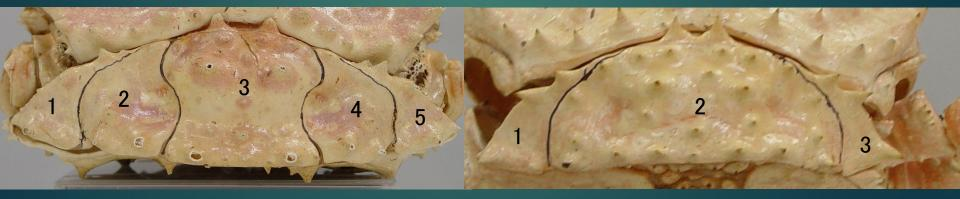


2nd Abdominal Segment Shallow Water Deep Water



5 plates

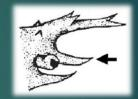
3 plates



King Crab Rostrum

Shallow Water

Deep Water







Shallow Water Kings



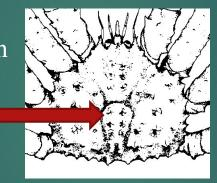
Red King crab

3 pairs of walking legs





 3 paired prominent spines on mid-dorsal plate





Rostrum long with 4 - 5 spines, ending in a single spine





page 67, couplet 10

Red King crab



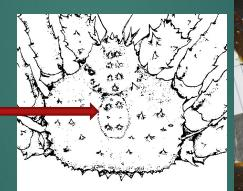


Blue King crab

- 3 pairs of walking legs
- 5 separate abdominal plates



2 pairs of prominent spines on mid-dorsal plate





Rostrum: Short ending with a single spine





Page 67, couplet 10

Blue King Crab







Blue King Crab

Color Variance



King crab... Red or Blue??



Deep Water Kings

Golden or Brown King crab

- 3 pairs of walking legs
- 3 separate abdominal plates



Rostrum with 9-10 spines in a 2-1-2-1-2-1 configuration and a ventral rostrum spine







Spines on lateral margin of carapace are about equal in length to those on carapace surface



Page 68 couplet 11

Golden or Brown King Crab





Couesi King crab

- 3 pairs of walking legs
- 3 separate abdominal plates



5-7 spines on rostrum, tip is usually double pointed, includes a ventral spine





Long spines on lateral margin of carapace





Page 68 couplet 11

Couesi King crab





Couesi

Color Variance

Determining the Sex of King crabs









Tanner Crab Width Measurement

Shallow Water

Deep Water



King Crab Length Measurement



Manual Instructions p. 12-3 through 12-5

Species Name	Haul/Sample Number		Species Name	Haul/Sample Number
Males	Females		Males	Females
		208		
		203	.4	
		198		
		193		
		188 183		
		178		
		173		
		168		
		163		
		158		
		153		
		148		A State State
		143	They are an	the second second per
		138	125	
		133		and the second s
		128		
		123		
		118 11	2.21	
		108		
		103		
		98		
		93		
		88		
		83		
		78		
		73		
		68		
		63		
		58		- A.
		53		
		48		
		43 38		
		38		
		28		
		23		
		18		
		13		
		08		
		03		

Non Prohibited Species of Crab Found in Your Key

•Hermit crab •Scaled crab •Box crab •Fuzzy crab •Rhinoceros crab •Paralomis multispina •Paralomis verrilli •Dungeness crab •Korean Horsehair crab •Telmessus crab •Lyre crabs Decorator crab

Hermit crab



Scaled crab



Box crab



Box shaped and heavily calcified carapace.

Breathing ports on claws.

3

8





Fuzzy Crab vs Rhino Crab



Fuzzy Crab

- Abdomen not segmented or calcified.
- Claws usually orange (but not always).

Rhino Crab

- Triangular carapace.
- Round ball surrounded by deep semicircular grooves






Page 65, couplet 5-6

King Crab vs Paralomis spp. 2nd abdominal segment

Shallow King 5 plates

Paralomis Multispina 1 plate



Paralomis verrilli 1 plate



3 plates

Paralomis multispina vs Paralmois verrilli



verrilli

Page 66, couplet 8

*Rare: Collect specimen or take photos

Dungeness vs Pygmy Crab

Dungeness

Pygmy Crab

- Tiny crab.
- Black tipped claws.
- ***NOTE- This species is to be recorded in data as Crab Unid

Dungeness Crab

- 10 spines on front margin of carapace.
- Carapace smooth and oval shaped.
- Mostly caught in SE Alaska.



Korean Horsehair vs Telmessus



Korean Horsehair Crab

- White tipped claws.
- 7 spines posterior of eye that point forward.

Telmessus Crab

Telmessus Crab

- Black tipped claws.
- 6 spines posterior of eye that point laterally.

Page 71, couplet 18

Lyre Crab vs Decorator Crab



Decorator Crab

Page 72, couplet 19

Crab Handling

Grab from the back
Carry them by at least two legs
Place upside down to calm them





Crab ID Form

Vessel name: Crab ID			Vessel code: Form	
Species common na	me: Brown (Coold	en Ising Cr.	b	
Observer: Monice Mocar			Cruise: 112233	
Haut #:_123			Carapace size:9g	
Specimen collected?	00		Weight 0.38kg	
CRABS:			\rightarrow	
How many pairs of wa	lking legs does the d	rab have?	5	
If 3 pairs of walking	legs:			
How many plates are	on the 2 nd abdomina	I segment?	1 (3) 5 NA	
Rostrum shape:	Single point	Forked	\sim	
Ventral rostrum:	Present	Absent		
If 4 pairs of walking	legs:			
Does the lateral marg	in extend past the br	achial ridge?	Yes No NA	
Epistome shape:	"M" shaped	Straight		
Rostrum (profile);	Upturned	Flat		
	ncluding a full view o	f the carapace a	s well as a detailed view of	
the rostrum?				
		And and a state	ø	
VA	man			
~^\\		ing this species	(carapace shape, spines,	
bumps, hairs or dead				
Spines All over	relatively equal &	cough rush	win w/ 9 sparks in 1-2	
configuration				